

# TUCSON HOUSING MARKET DECEMBER 2016 STATS

# **BY THE NUMBERS**

1,229

\$179,000 MEDIAN PRICE

**49**DAYS ON MARKET

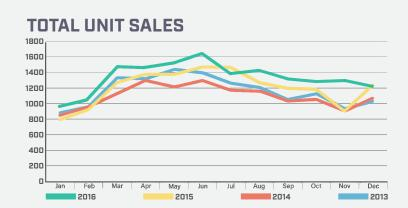
3,752
ACTIVE LISTINGS

#### **ADDITIONAL STATS**

- 13 homes sold for more than \$1Mil in December
- 27% of sales were from homes between \$100k and \$159k
- The largest number of actively listed homes is in the \$200k to \$399k price range
- Total dollar volume for December: \$278,489,391

### **DECEMBER SALES**

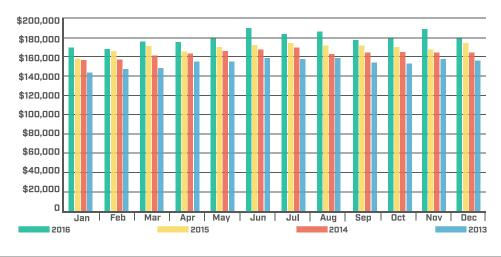




#### PENDING SALES

Pending sales were 378 at the end of December, a decrease of .79% from November

## **MEDIAN HOME PRICES**

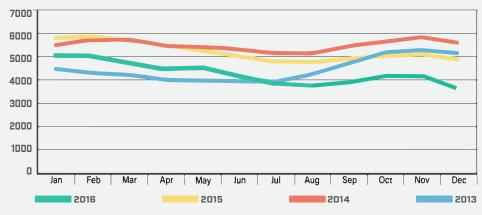


The median sales price in December was \$179,000; down 3.19% from November & up 5.08% since January 2016.

The median sales price in December 2016 is up 1.68% over December of 2015, & up 7.82% over December of 2014.

## **ACTIVE INVENTORY**

#### **ACTIVE INVENTORY**



At the end of December, we had 3,752 actively listed single-family homes. This is down 7.75% from November 2016 & down 23.24% since December of 2015.