For Immediate Release:

April 9, 2020

CONTACT:

Sue Cartun

MLSSAZ President 520 886-8282

Sean Murphy

Executive Vice President (520) 382-8792

Randy Rogers

CEO, MLSSAZ (520) 327-4218



Lifestyle Opportunities:

No matter what area or type of home you are interested in, you have a variety of options.

Financial:

Multiple financing opportunities are available

Talk to a REALTOR®!

With the complexity of a real estate transaction, you need a REALTOR®.

Multiple Listing Service of Southern Arizona Monthly Statistics March 2020

The Rental Statistics summarize the active inventory, rented inventory, and days on market for each rental property type.

Below are some highlights from the March Rental Statistics:

- Total Active listings for March were 254.
- The number of properties rented this month was 168.
- The Average monthly rent for Casita/Guesthouse was \$876.
- The Average monthly rent for Condominiums was \$935.
- The Average monthly rent for Mobile Homes was \$735.
- The Average monthly rent for Manufactured Single Family Residence's was \$700.
- The Average monthly rent for Single Family Residence's was \$1,508.
- The Average monthly rent for Townhomes was \$1,016.
- Average Days on Market was 24.

Sue Cartun 2020 MLSSAZ President William Mordka 2020 TAR President



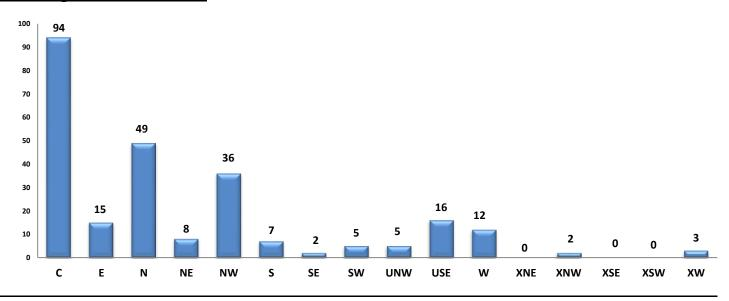




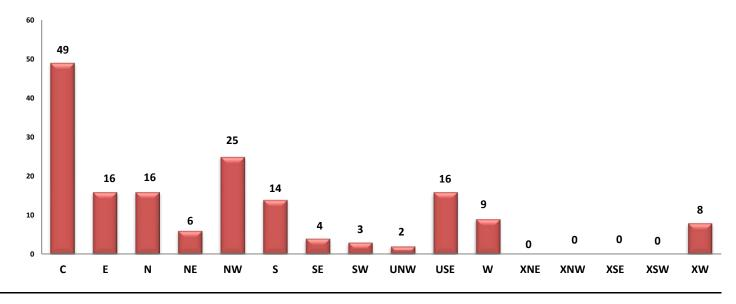
The MLS of Southern Arizona is a wholly owned subsidiary of the Tucson Association of REALTORS®, dedicated to providing a reliable real estate database for members and the public. The Association represents the interests of 5,400 professionals in the real estate industry, and is affiliated with the National Association of REALTORS®. REALTOR® is a registered collective membership mark which may only be used by professionals who are members and subscribe to its strict code of ethics.

Rentals - Unfurnished Only

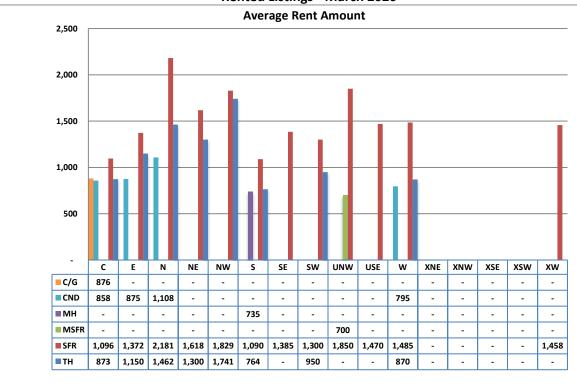
Active Listings - March 2020 - 254



Rented During March 2020 - 168

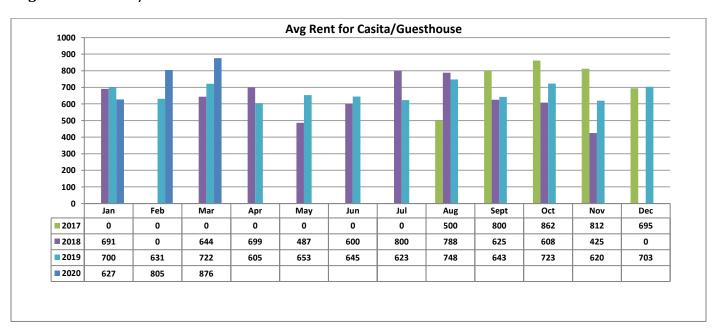


Rented Listings - March 2020

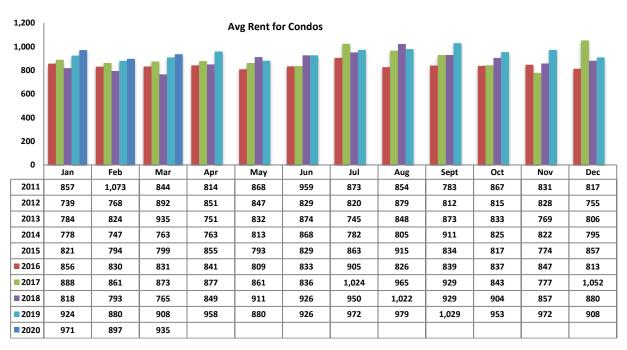


Area	# of Listings
С	49
E	16
N	16
NE	6
NW	25
S	14
SE	4
SW	3
UNW	2
USE	16
W	9
XNE	0
XNW	0
XSE	0
XSW	0
XW	8

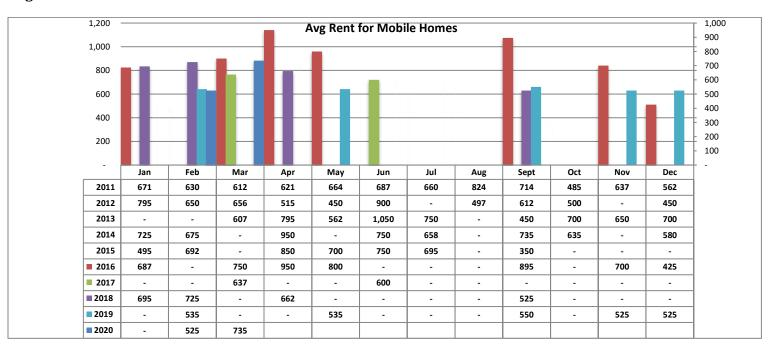
Avg Rent for Casita/Guesthouse - March 2020



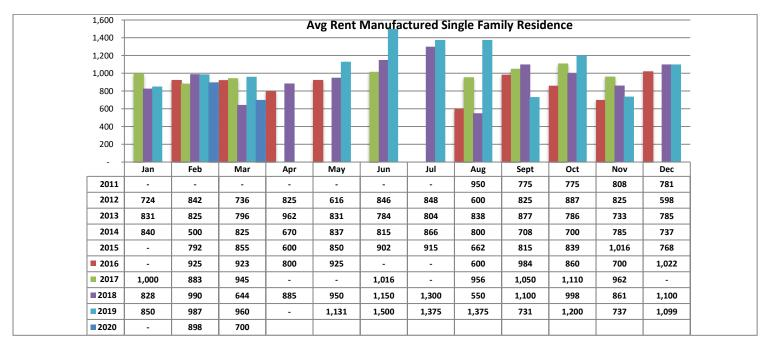
Avg Rent for Condos - March 2020



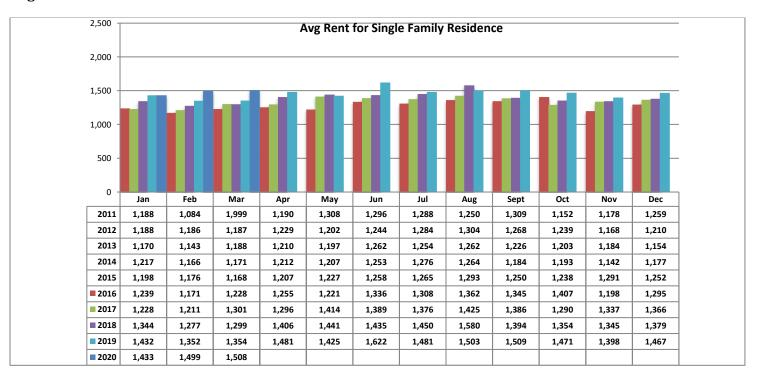
Avg Rent for Mobile Homes - March 2020



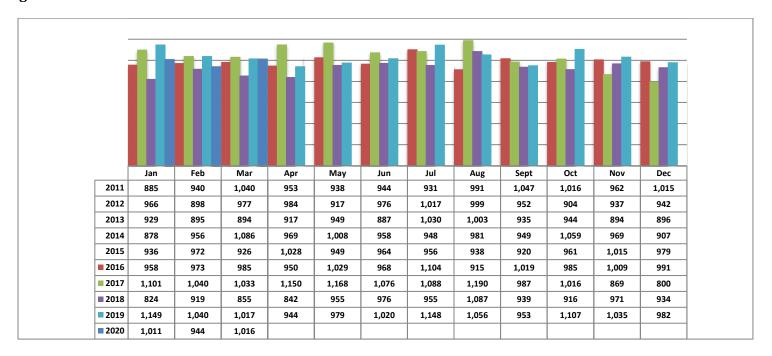
Avg Rent for MSFR - March 2020



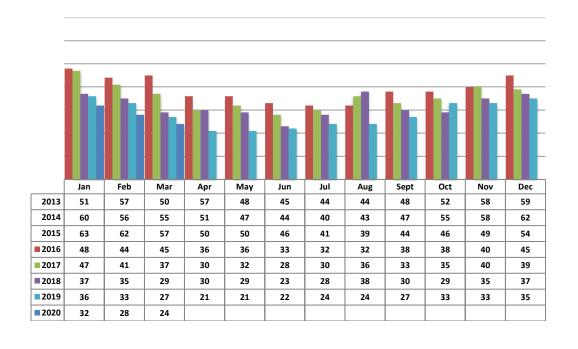
Avg Rent for SFR Homes - March 2020



Avg Rent for Townhomes - March 2020

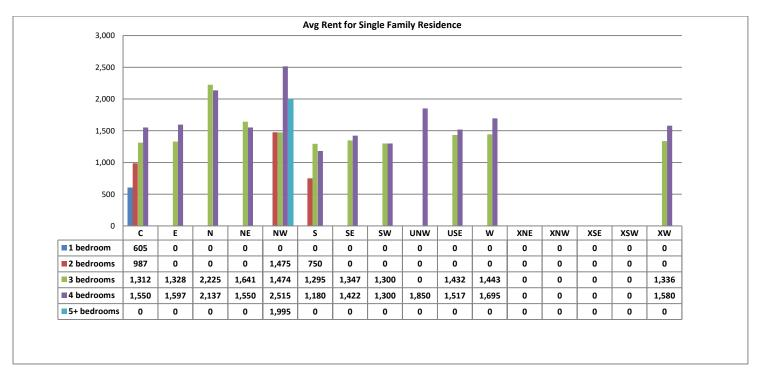


Average Days on Market/Listing

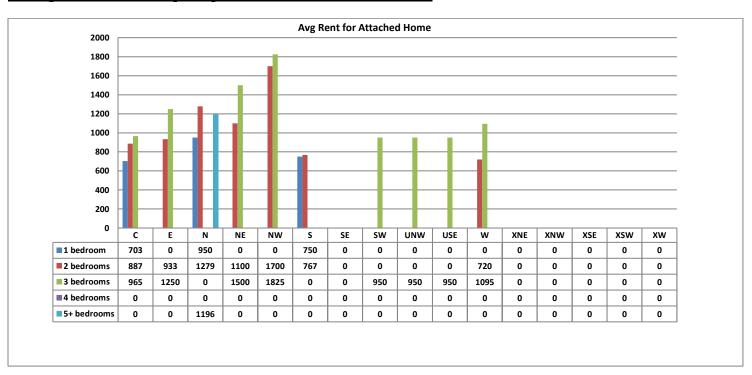


Area	# of Listings
С	27
E	14
Ν	28
NE	15
NW	19
S	38
SE	16
SW	33
UNW	7
USE	31
W	18
XNE	0
XNW	0
XSE	0
XSW	0
XW	18

Average Single Family price per # of bedrooms - March 2020



Average Attached Home price per # of bedrooms - March 2020



Average Days on Market/Listing for March 2020 Breakdown

