For Immediate Release:

September 9, 2020

CONTACT:

Sue Cartun

MLSSAZ President (520) 886-8282

Randy Rogers

CEO, MLSSAZ (520) 327-4218



Lifestyle Opportunities:

No matter what area or type of home you are interested in, you have a variety of options.

Financial:

Multiple financing opportunities are available

Talk to a REALTOR®!

With the complexity of a real estate transaction, you need a REALTOR®.

Multiple Listing Service of Southern Arizona Monthly Statistics August 2020

The Rental Statistics summarize the active inventory, rented inventory, and days on market for each rental property type.

Below are some highlights from the August Rental Statistics:

- Total Active listings for August were 239.
- The number of properties rented this month was 269.
- The Average monthly rent for Casita/Guesthouse was \$789.
- The Average monthly rent for Condominiums was \$1,021.
- The Average monthly rent for Mobile Homes was \$525.
- The Average monthly rent for Manufactured Single Family Residence's was \$1,181.
- The Average monthly rent for Single Family Residence's was \$1,664.
- The Average monthly rent for Townhomes was \$1,266.
- Average Days on Market was 25.

Sue Cartun 2020 MLSSAZ President William Mordka 2020 TAR President



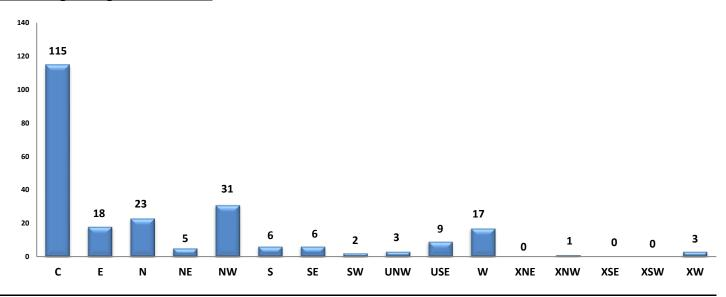




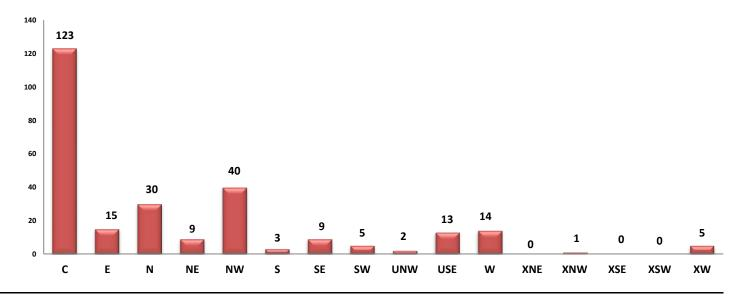
The MLS of Southern Arizona is a wholly owned subsidiary of the Tucson Association of REALTORS®, dedicated to providing a reliable real estate database for members and the public. The Association represents the interests of 5,900 professionals in the real estate industry and is affiliated with the National Association of REALTOR®. REALTOR® is a registered collective membership mark which may only be used by professionals who are members and subscribe to its strict code of ethics.

Rentals - Unfurnished Only

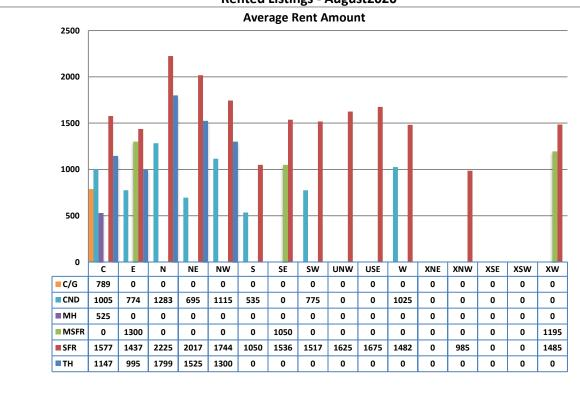
Active Listings - August 2020 - 239



Rented During August 2020 - 269

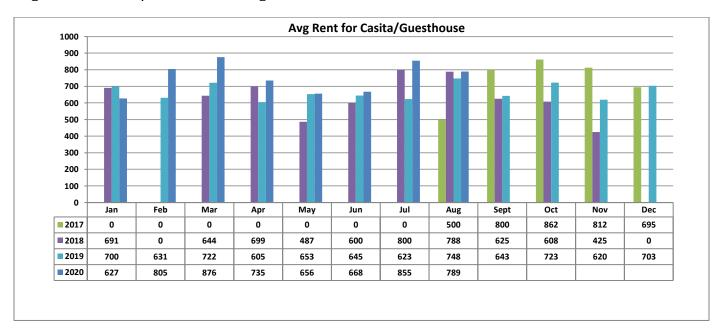


Rented Listings - August 2020

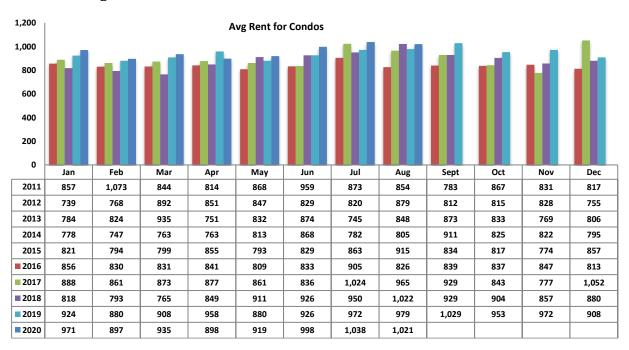


Area	# of Listings
С	123
E	15
N	30
NE	9
NW	40
S	3
SE	9
SW	5
UNW	2
USE	13
W	14
XNE	0
XNW	1
XSE	0
XSW	0
XW	5

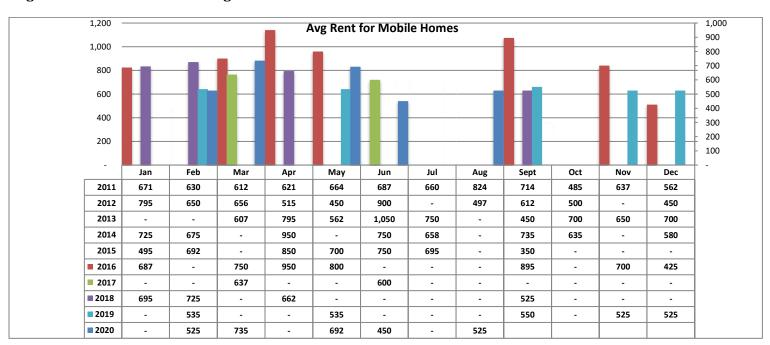
Avg Rent for Casita/Guesthouse - August 2020



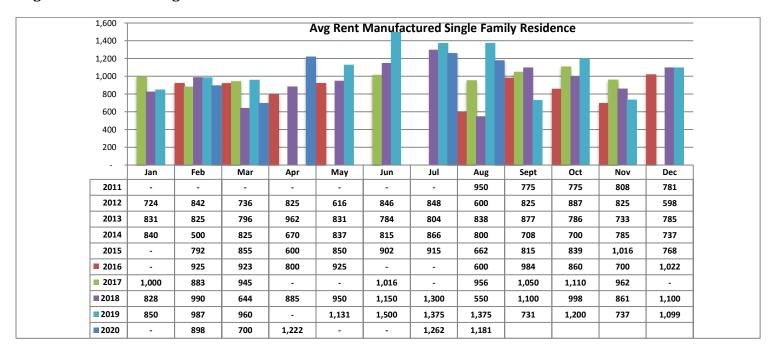
Avg Rent for Condos - August 2020



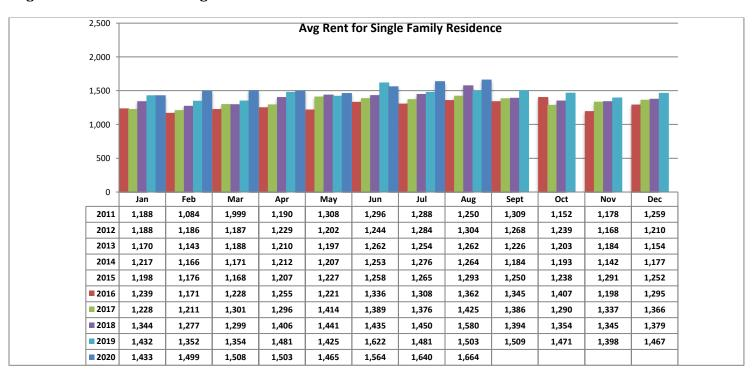
Avg Rent for Mobile Homes - August 2020



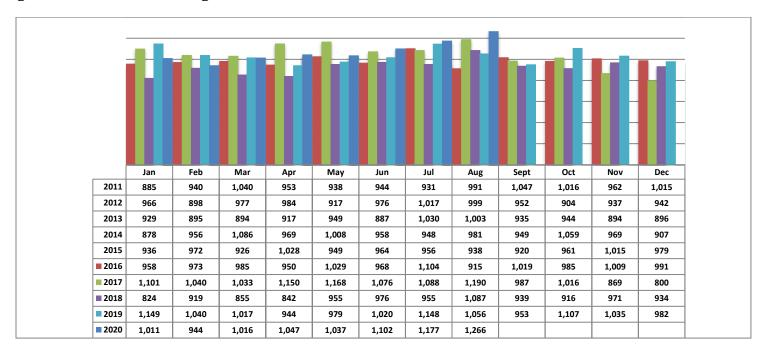
Avg Rent for MSFR - August 2020



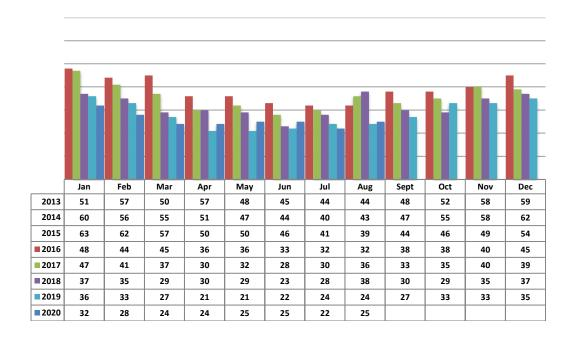
Avg Rent for SFR Homes - August2020



Avg Rent for Townhomes - August 2020

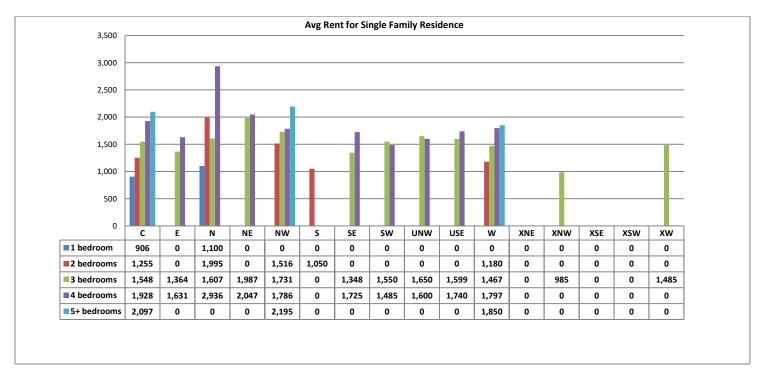


Average Days on Market/Listing

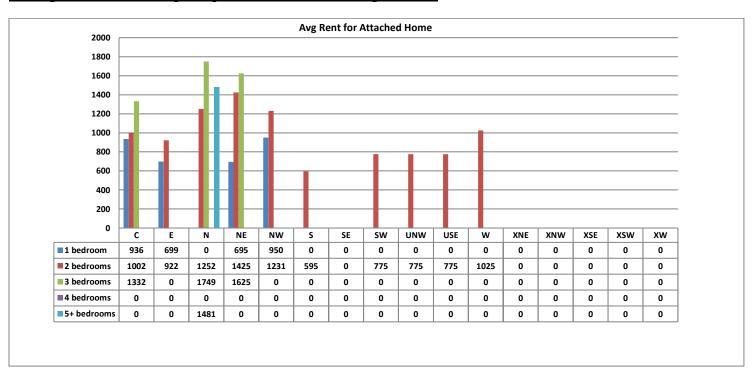


Area	# of Listings
С	35
E	12
N	19
NE	11
NW	18
S	41
SE	11
SW	11
UNW	29
USE	16
W	9
XNE	0
XNW	11
XSE	0
XSW	0
XW	10

Average Single Family price per # of bedrooms - August 2020



Average Attached Home price per # of bedrooms - August 2020



Average Days on Market/Listing for August 2020 Breakdown

