For Immediate Release: May 11, 2020

CONTACT:

Sue Cartun MLSSAZ President (520) 886-8282

Randy Rogers CEO, MLSSAZ (520) 327-4218



Talk to a REALTOR®

Lifestyle Opportunities: No matter what area or type of home you are interested in, you have a variety of options. Financial: Multiple financing opportunities are available Talk to a REALTOR®! With the complexity of a real estate

With the complexity of a real estate transaction, you need a REALTOR®.

Multiple Listing Service of Southern Arizona Monthly Statistics April 2020

The Rental Statistics summarize the active inventory, rented inventory, and days on market for each rental property type.

Below are some highlights from the April Rental Statistics:

- Total Active listings for April were 227.
- The number of properties rented this month was 178.
- The Average monthly rent for Casita/Guesthouse was \$735.
- The Average monthly rent for Condominiums was \$898.
- The Average monthly rent for Mobile Homes was \$0.
- The Average monthly rent for Manufactured Single Family Residence's was \$1,222.
- The Average monthly rent for Single Family Residence's was \$1,503.
- The Average monthly rent for Townhomes was \$1,047.
- Average Days on Market was 24.

Sue Cartun 2020 MLSSAZ President

William Mordka 2020 TAR President



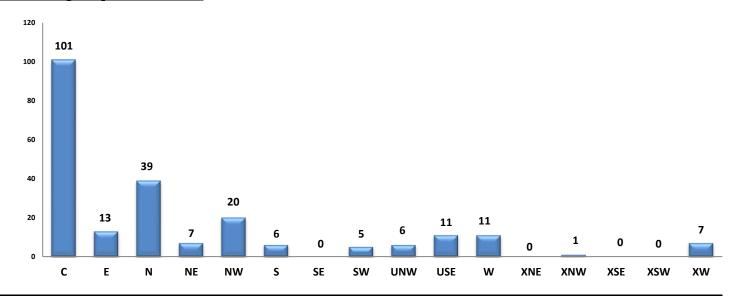




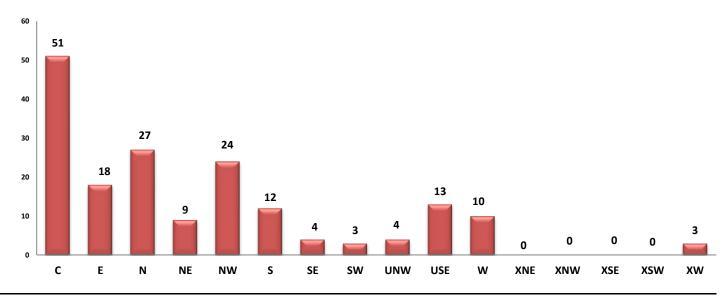
The MLS of Southern Arizona is a wholly owned subsidiary of the Tucson Association of REALTORS®, dedicated to providing a reliable real estate database for members and the public. The Association represents the interests of 5,900 professionals in the real estate industry and is affiliated with the National Association of REALTORS®. REALTOR® is a registered collective membership mark which may only be used by professionals who are members and subscribe to its strict code of ethics.

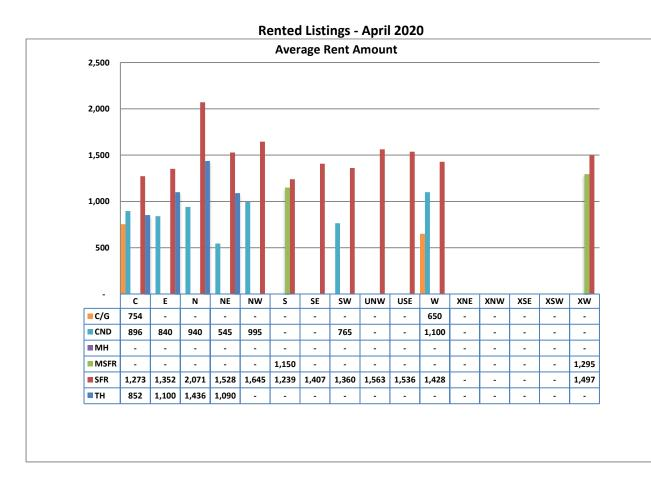
Rentals - Unfurnished Only

Active Listings - April 2020 - 227



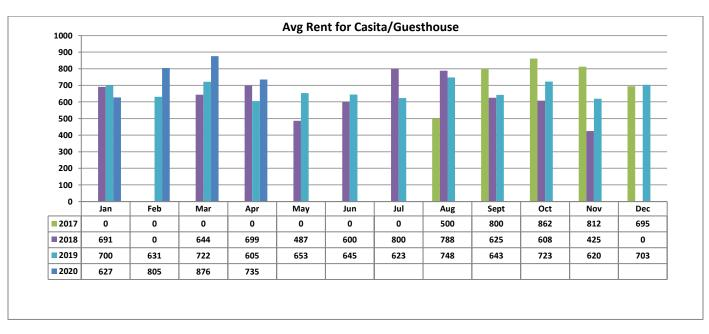




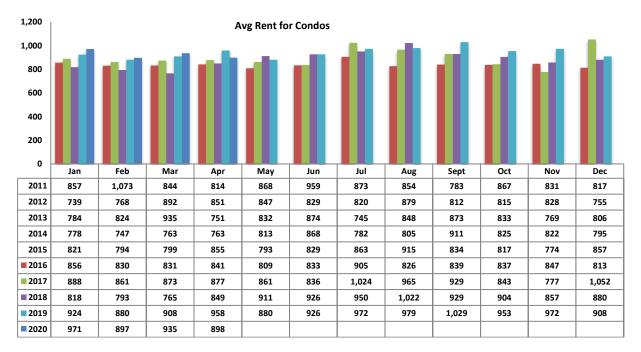


Area	# of Listings
C	51
E	18
N	27
NE	9
NW	24
S	12
SE	4
SW	3
UNW	4
USE	13
W	10
XNE	0
XNW	0
XSE	0
XSW	0
XW	3

Avg Rent for Casita/Guesthouse - April 2020

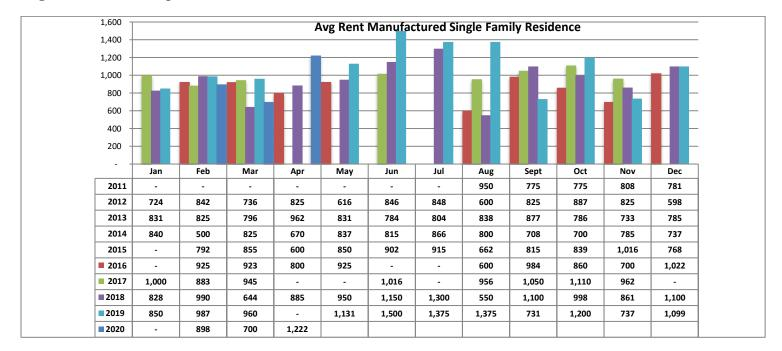


Avg Rent for Condos - April 2020



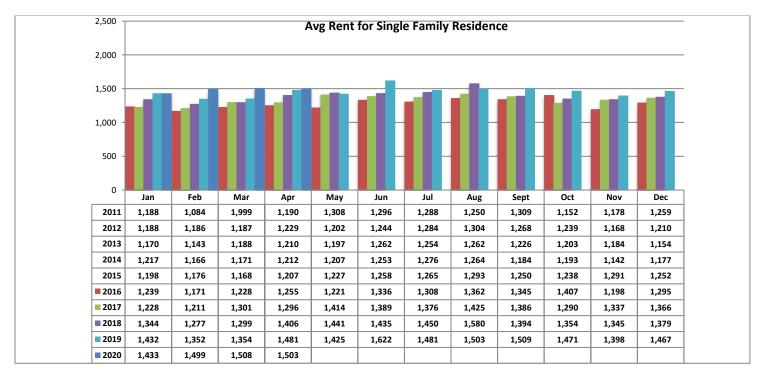
Avg Rent for Mobile Homes - April 2020





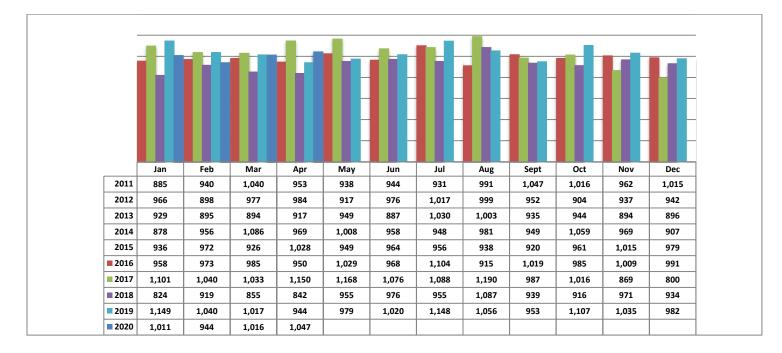
Avg Rent for MSFR - April 2020

Avg Rent for SFR Homes - April 2020

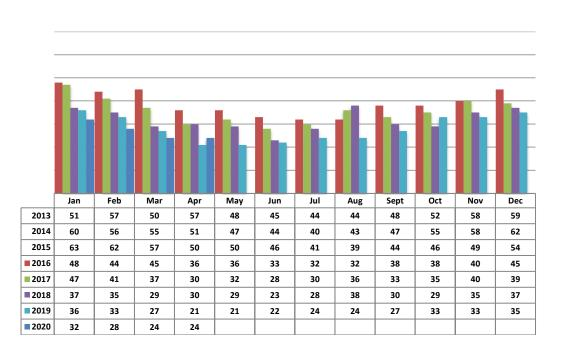


PLEASE NOTE: The data contained in this report is dynamic in nature and therefore subject to change and adjustment with the passage of time. These figures and charts are an approximation of the flow of business as observed through the Multiple Listing Service of Southern Arizona. This report does not represent all real estate activity in the area as it does not include unrepresented sales, commercial sales or a substantial portion of new home sales. Though the data and materials presented here are deemed to be substantially correct, neither the Tucson Association of REALTORS® nor the Multiple Listing Service of Southern Arizona guarantees, or is in any way responsible for its accuracy.

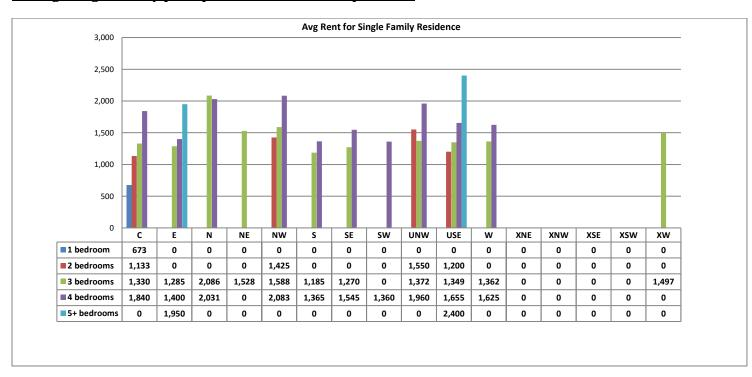
© Copyright 2020 Multiple Listing Service of Southern Arizona <u>www.mlssaz.com</u> · <u>www.tucsonrealtors.org</u>



Average Days on Market/Listing

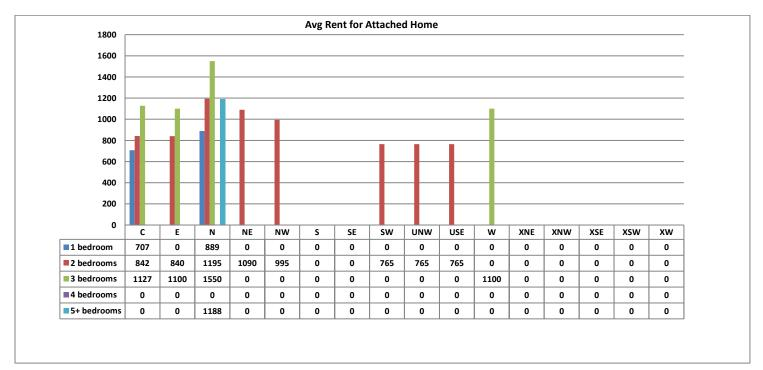


Area	# of Listings
С	34
E	27
N	25
NE	21
NW	15
S	15
SE	20
SW	6
UNW	17
USE	13
W	29
XNE	0
XNW	0
XSE	0
XSW	0
XW	22



Average Single Family price per # of bedrooms - April 2020

Average Attached Home price per # of bedrooms - April 2020



Average Days on Market/Listing for April 2020 Breakdown

