For Immediate Release:

June 6, 2019

CONTACT:

Cheryl Terpening MLSSAZ President 520 907-2437

Sean Murphy

Executive Vice President (520) 382-8792

Randy Rogers

CEO, MLSSAZ (520) 327-4218



Lifestyle Opportunities:

No matter what area or type of home you are interested in, you have a variety of options.

Financial:

Multiple financing opportunities are available

Talk to a REALTOR®!

With the complexity of a real estate transaction, you need a REALTOR®.

Multiple Listing Service of Southern Arizona Monthly Statistics May 2019

The Rental Statistics summarize the active inventory, rented inventory, and days on market for each rental property type.

Below are some highlights from the May Rental Statistics:

- Total Active listings for May were 231.
- The number of properties rented this month was 187.
- The Average monthly rent for Casita/Guesthouse was \$653.
- The Average monthly rent for Condominiums was \$880.
- The Average monthly rent for Mobile Homes was \$535.
- The Average monthly rent for Manufactured Single Family Residence's was \$1,131.
- The Average monthly rent for Single Family Residence's was \$1,425.
- The Average monthly rent for Townhomes was \$979.
- Average Days on Market was 21.

Cheryl Terpening 2019 MLSSAZ President Barbara Wilson 2019 TAR President



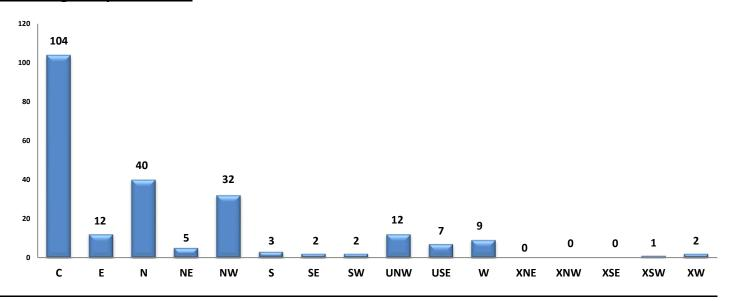




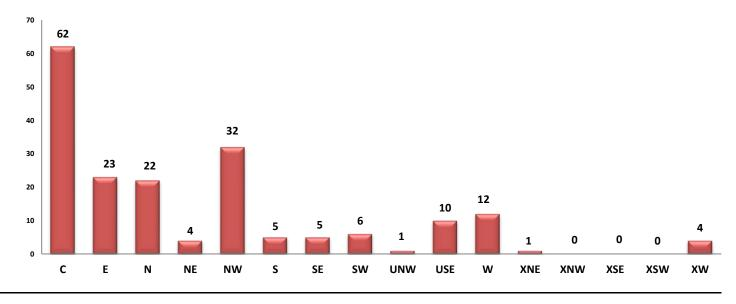
The MLS of Southern Arizona is a wholly owned subsidiary of the Tucson Association of REALTORS®, dedicated to providing a reliable real estate database for members and the public. The Association represents the interests of 5,400 professionals in the real estate industry, and is affiliated with the National Association of REALTORS®. REALTOR® is a registered collective membership mark which may only be used by professionals who are members and subscribe to its strict code of ethics.

Rentals - Unfurnished Only

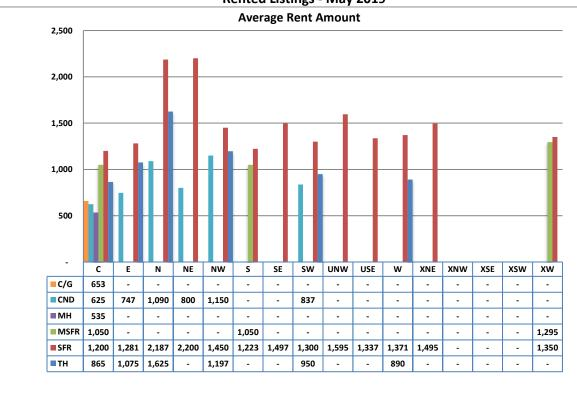
Active Listings - May 2019 - 231



Rented During May 2019 - 187

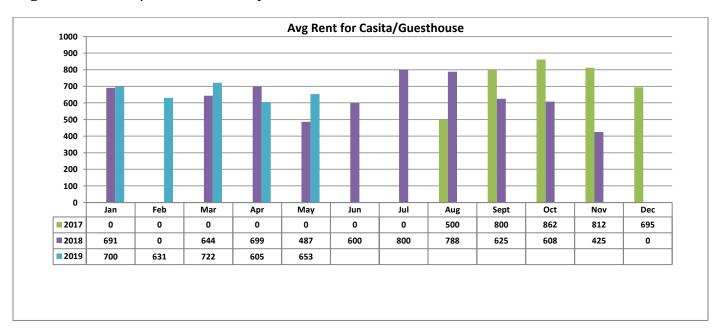


Rented Listings - May 2019

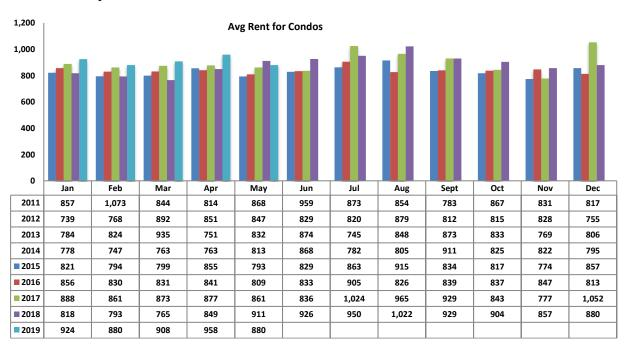


Area	# of Listings
С	62
E	23
N	22
NE	4
NW	32
S	5
SE	5
SW	6
UNW	1
USE	10
W	12
XNE	1
XNW	0
XSE	0
XSW	0
XW	4

Avg Rent for Casita/Guesthouse - May 2019



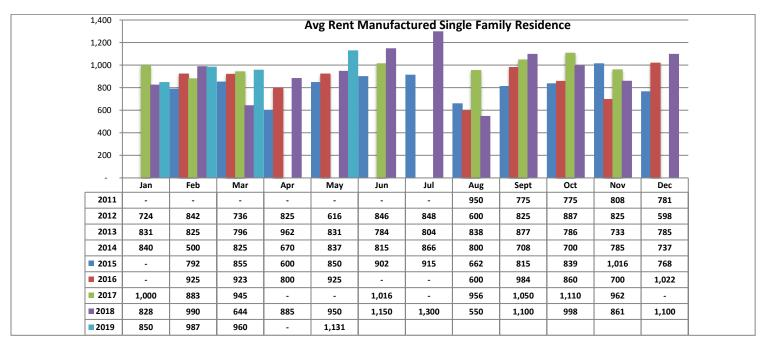
Avg Rent for Condos - May 2019



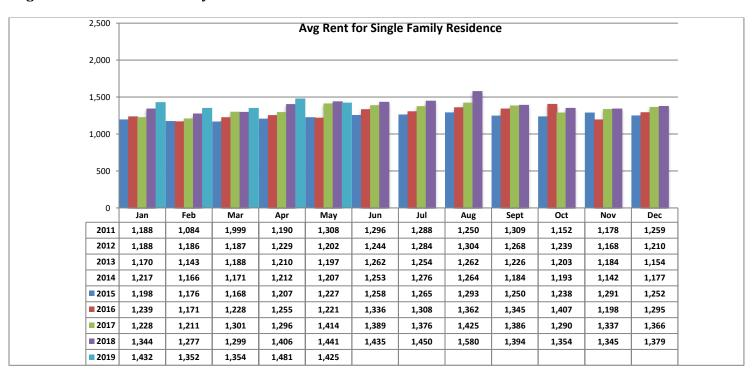
Avg Rent for Mobile Homes - May 2019



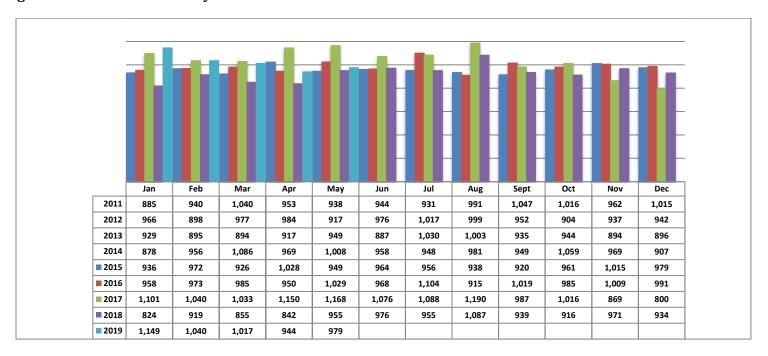
Avg Rent for MSFR - May 2019



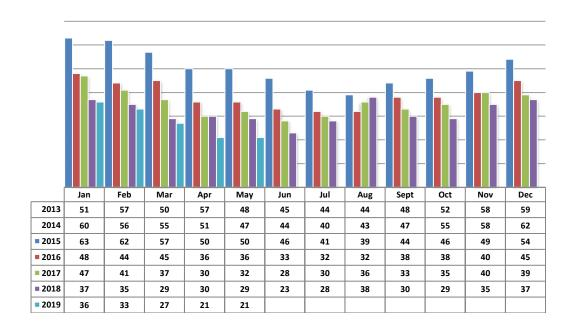
Avg Rent for SFR Homes - May 2019



Avg Rent for Townhomes - May 2019

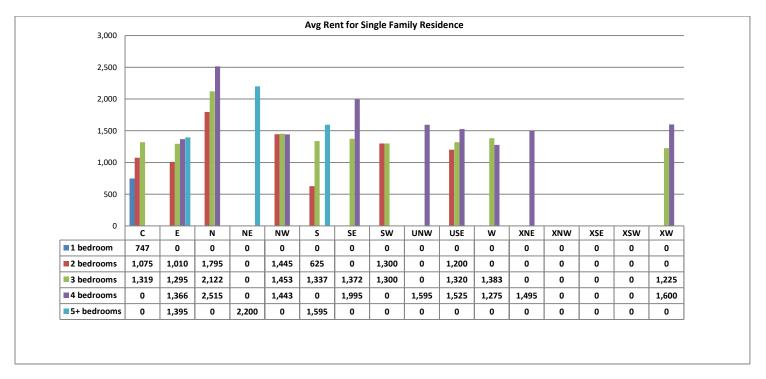


Average Days on Market/Listing

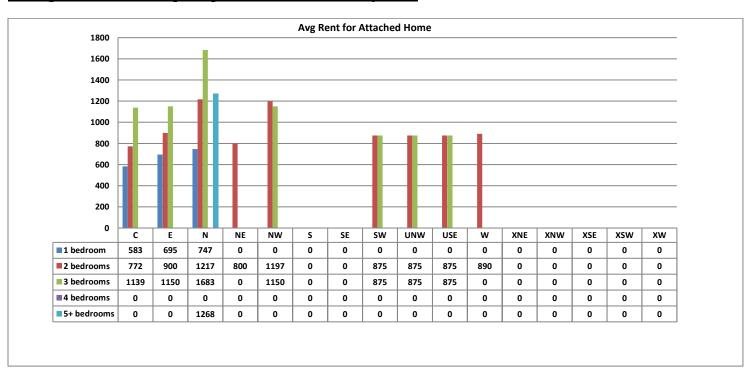


Area	# of Listings
С	30
E	17
Ν	26
NE	11
NW	17
S	11
SE	9
SW	21
UNW	37
USE	8
W	10
XNE	11
XNW	0
XSE	0
XSW	0
XW	7

Average Single Family price per # of bedrooms - May 2019



Average Attached Home price per # of bedrooms - May 2019



Average Days on Market/Listing for May 2019 Breakdown

