## For Immediate Release:

**April 8, 2019** 

### CONTACT: Cheryl Terpening

MLSSAZ President 520 907-2437

#### **Sean Murphy**

Executive Vice President (520) 382-8792

#### **Randy Rogers**

CEO, MLSSAZ (520) 327-4218



#### Lifestyle Opportunities:

No matter what area or type of home you are interested in, you have a variety of options.

#### Financial:

Multiple financing opportunities are available

Talk to a REALTOR®!

With the complexity of a real estate transaction, you need a REALTOR®.

# Multiple Listing Service of Southern Arizona Monthly Statistics March 2019

The Rental Statistics summarize the active inventory, rented inventory, and days on market for each rental property type.

Below are some highlights from the March Rental Statistics:

- Total Active listings for March were 207.
- The number of properties rented this month was 201.
- The Average monthly rent for Casita/Guesthouse was \$722.
- The Average monthly rent for Condominiums was \$908.
- The Average monthly rent for Mobile Homes was \$0.
- The Average monthly rent for Manufactured Single Family Residence's was \$960.
- The Average monthly rent for Single Family Residence's was \$1,354.
- The Average monthly rent for Townhomes was \$1,017.
- Average Days on Market was 27.

Cheryl Terpening 2019 MLSSAZ President Barbara Wilson 2019 TAR President



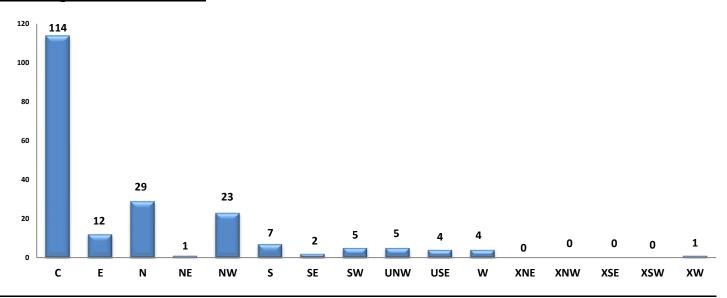




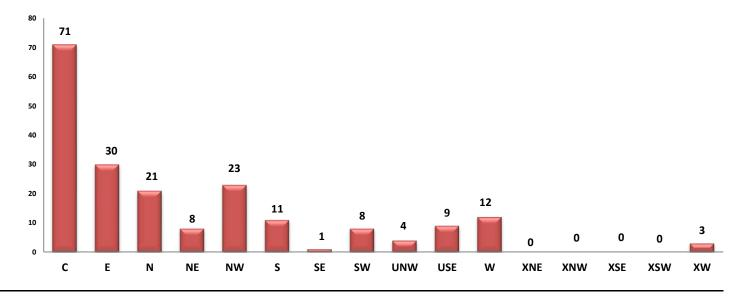
The MLS of Southern Arizona is a wholly owned subsidiary of the Tucson Association of REALTORS®, dedicated to providing a reliable real estate database for members and the public. The Association represents the interests of 5,400 professionals in the real estate industry, and is affiliated with the National Association of REALTORS®. REALTOR® is a registered collective membership mark which may only be used by professionals who are members and subscribe to its strict code of ethics.

#### **Rentals - Unfurnished Only**

#### Active Listings - March 2019 - 207



#### Rented During March 2019 - 201

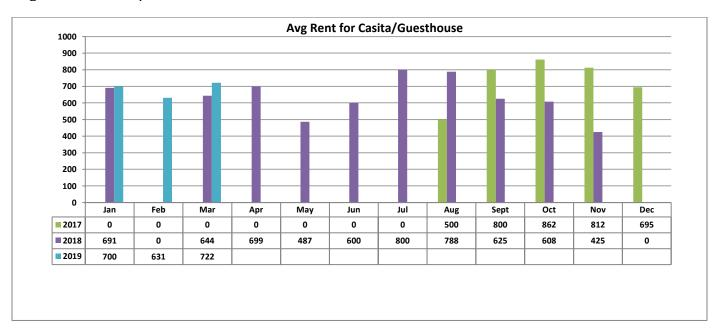


#### **Rented Listings - March 2019**

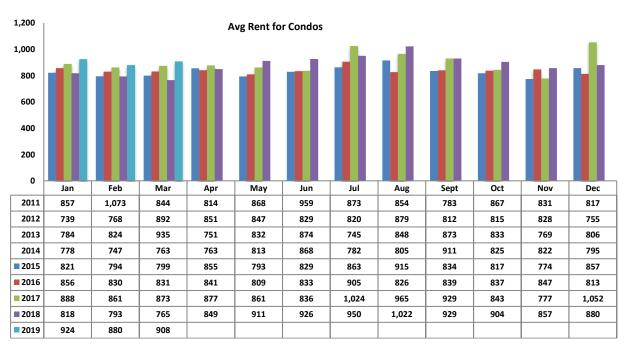


Area	# of Listings
С	71
E	30
Ν	21
NE	8
NW	23
S	11
SE	1
SW	8
UNW	4
USE	9
W	12
XNE	0
XNW	0
XSE	0
XSW	0
XW	3

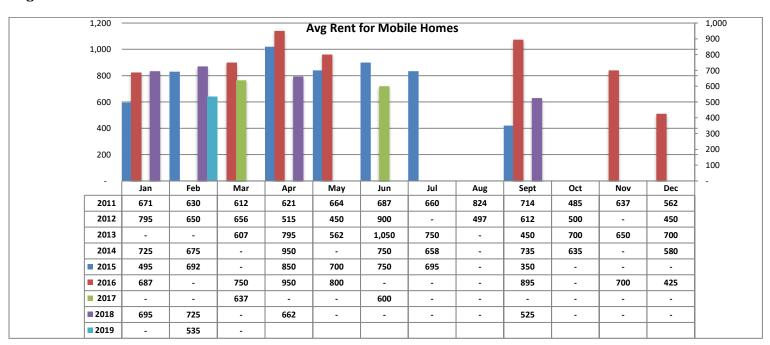
#### Avg Rent for Casita/Guesthouse - March 2019



#### Avg Rent for Condos - March 2019



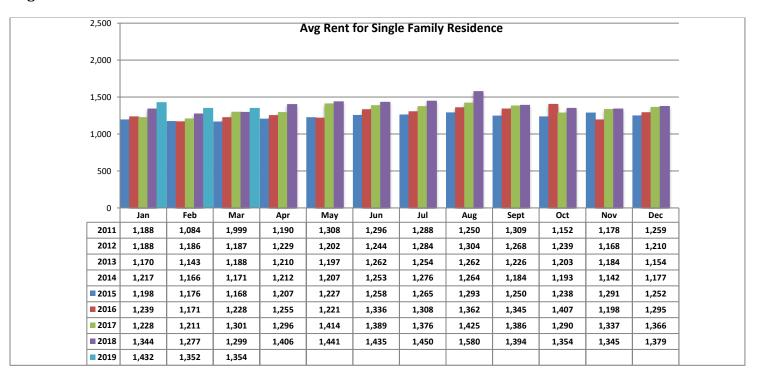
#### Avg Rent for Mobile Homes - March 2019



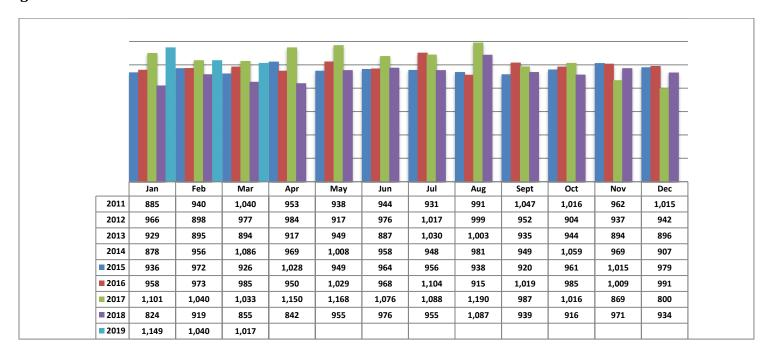
#### Avg Rent for MSFR - March 2019



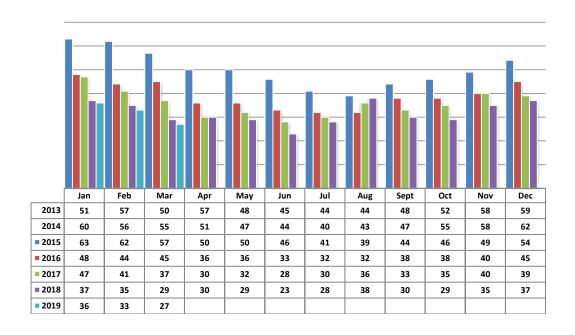
#### Avg Rent for SFR Homes - March 2019



#### **Avg Rent for Townhomes - March 2019**

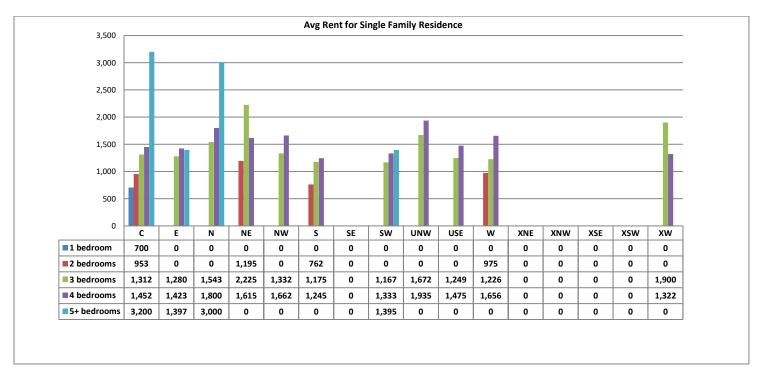


#### Average Days on Market/Listing

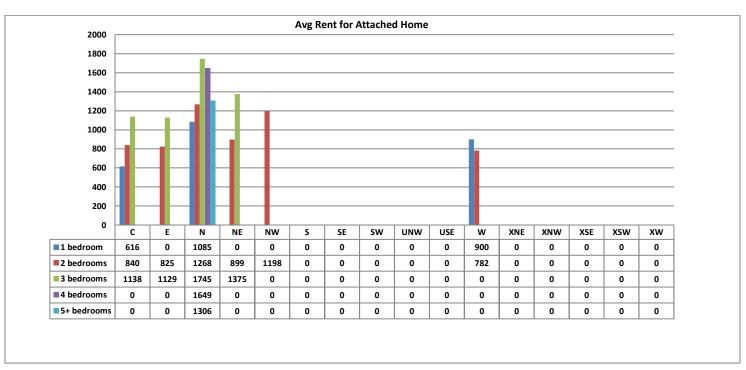


Area	# of Listings
С	32
E	22
N	35
NE	20
NW	24
S	31
SE	45
SW	6
UNW	44
USE	10
W	23
XNE	0
XNW	0
XSE	0
XSW	0
XW	8

#### Average Single Family price per # of bedrooms - March 2019



#### Average Attached Home price per # of bedrooms - March 2019



#### Average Days on Market/Listing for March 2019 Breakdown

