# **For Immediate Release:** February 12, 2019

CONTACT: Cheryl Terpening MLSSAZ President 520 907-2437

Sean Murphy Executive Vice President (520) 382-8792

Randy Rogers CEO, MLSSAZ (520) 327-4218



Lifestyle Opportunities: No matter what area or type of home you are interested in, you have a variety of options. Financial: Multiple financing opportunities are available Talk to a REALTOR®! With the complexity of a real estate

With the complexity of a real estate transaction, you need a REALTOR®.

# Multiple Listing Service of Southern Arizona Monthly Statistics January 2019

The Rental Statistics summarize the active inventory, rented inventory, and days on market for each rental property type.

Below are some highlights from the January Rental Statistics:

- Total Active listings for January were 229.
- The number of properties rented this month was 271.
- The Average monthly rent for Casita/Guesthouse was \$700.
- The Average monthly rent for Condominiums was \$924.
- The Average monthly rent for Mobile Homes was \$0.
- The Average monthly rent for Manufactured Single Family Residence's was \$850.
- The Average monthly rent for Single Family Residence's was \$1,432.
- The Average monthly rent for Townhomes was \$1,149.
- Average Days on Market was 36.

Cheryl Terpening 2019 MLSSAZ President

Barbara Wilson 2019 TAR President



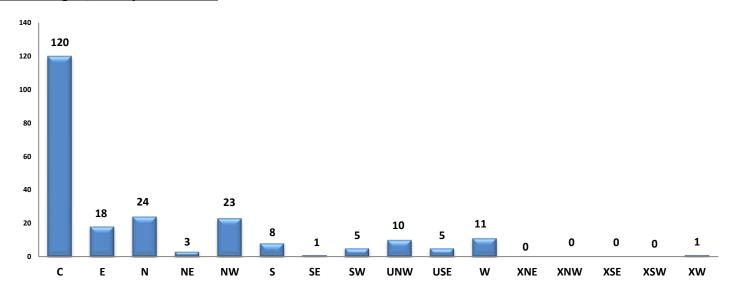




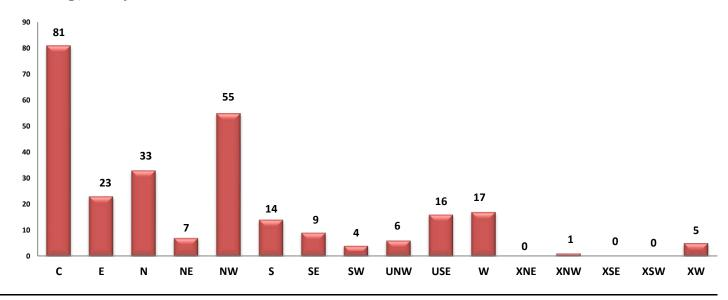
The MLS of Southern Arizona is a wholly owned subsidiary of the Tucson Association of REALTORS®, dedicated to providing a reliable real estate database for members and the public. The Association represents the interests of 5,400 professionals in the real estate industry, and is affiliated with the National Association of REALTORS®. REALTOR® is a registered collective membership mark which may only be used by professionals who are members and subscribe to its strict code of ethics.

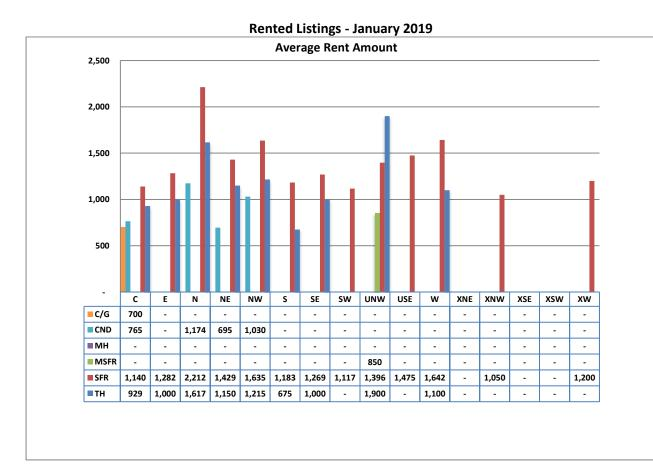
### **Rentals - Unfurnished Only**

#### Active Listings - January 2019 - 229



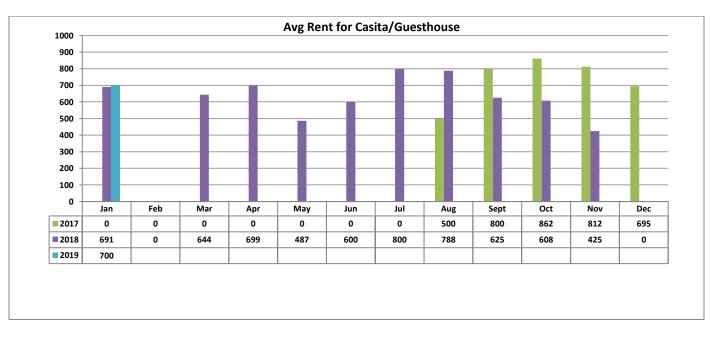
### Rented During January 2019 - 271



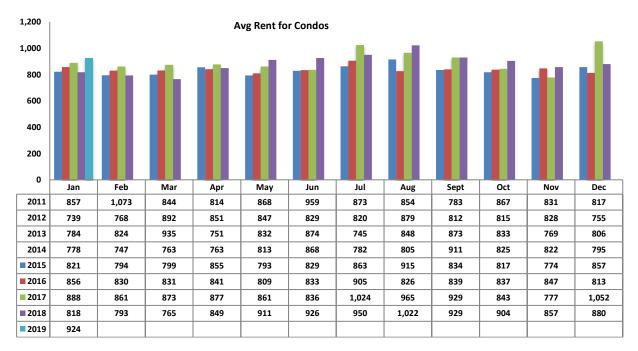


•	
Area	# of Listings
С	81
E	23
Ν	33
NE	7
NW	55
S	14
SE	9
SW	4
UNW	6
USE	16
W	17
XNE	0
XNW	1
XSE	0
XSW	0
XW	5

# Avg Rent for Casita/Guesthouse - January 2019



#### Avg Rent for Condos - January 2019



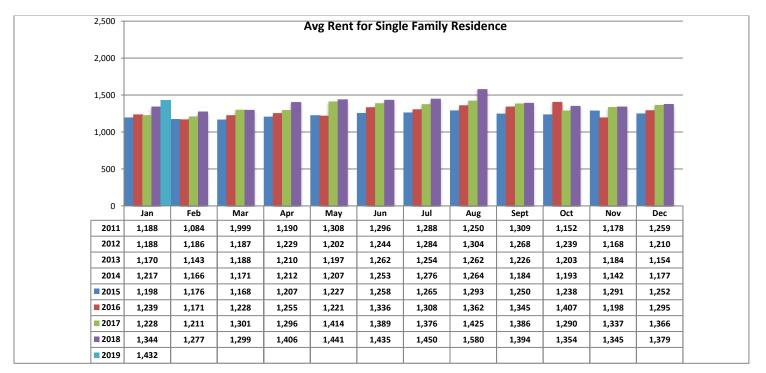
# Avg Rent for Mobile Homes - January 2019



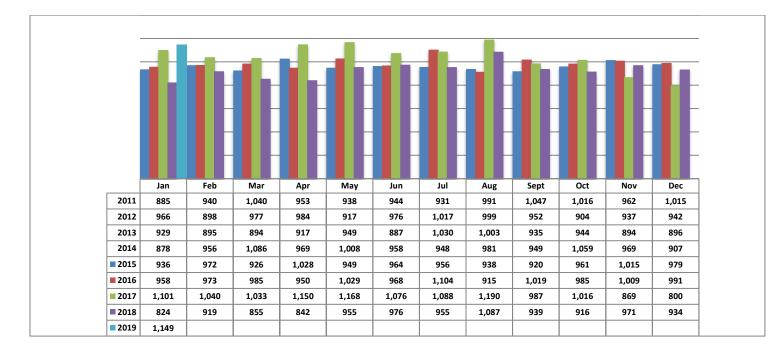


# Avg Rent for MSFR - January 2019

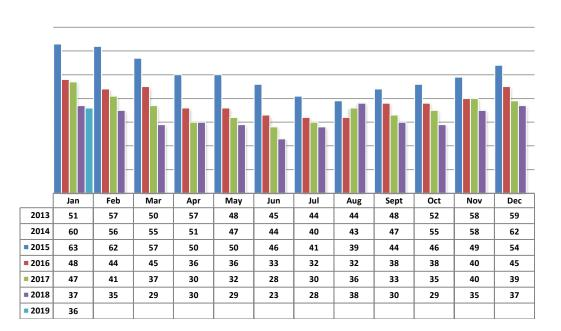
# Avg Rent for SFR Homes - January 2019



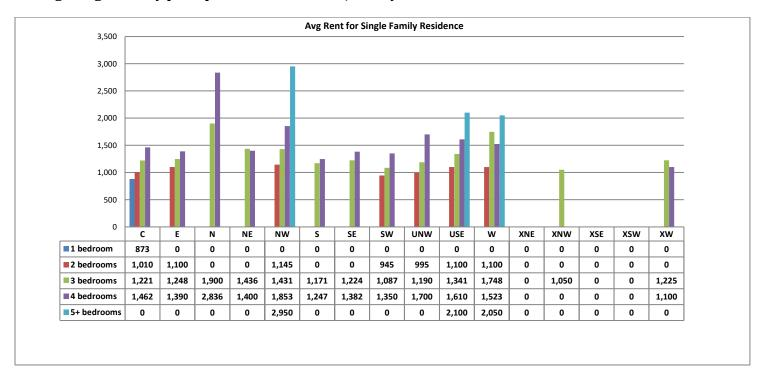
#### Avg Rent for Townhomes - January 2019



#### **Average Days on Market/Listing**

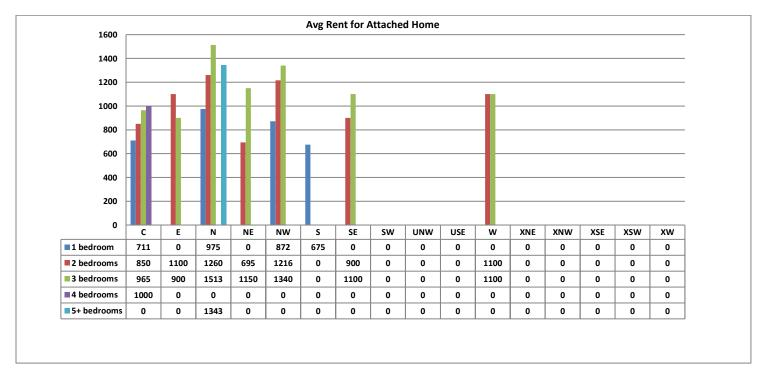


Area	# of Listings
С	36
E	42
Ν	42
NE	17
NW	35
S	34
SE	33
SW	14
UNW	54
USE	44
W	25
XNE	0
XNW	22
XSE	0
XSW	0
XW	25



# Average Single Family price per # of bedrooms - January 2019

# Average Attached Home price per # of bedrooms - January 2019



## Average Days on Market/Listing for January 2019 Breakdown

