For Immediate Release:

November 7, 2018

CONTACT:

Judith Grammond MLSSAZ President

(520) 721-1478

Sean Murphy

Executive Vice President (520) 382-8792

Randy Rogers

CEO, MLSSAZ (520) 327-4218



Lifestyle Opportunities:

No matter what area or type of home you are interested in, you have a variety of options.

Financial:

Multiple financing opportunities are available

Talk to a REALTOR®!

With the complexity of a real estate transaction, you need a REALTOR®.

Multiple Listing Service of Southern Arizona Monthly Statistics October 2018

The Rental Statistics summarize the active inventory, rented inventory, and days on market for each rental property type.

Below are some highlights from the October Rental Statistics:

- Total Active listings for October were 295.
- The number of properties rented this month was 204.
- The Average monthly rent for Casita/Guesthouse was \$608.
- The Average monthly rent for Condominiums was \$904.
- The Average monthly rent for Mobile Homes was \$0.
- The Average monthly rent for Manufactured Single Family Residence's was \$998.
- The Average monthly rent for Single Family Residence's was \$1,354.
- The Average monthly rent for Townhomes was \$916.
- Average Days on Market was 29.

Judith Grammond 2018 MLSSAZ President Ginny Huffman 2018 TAR President



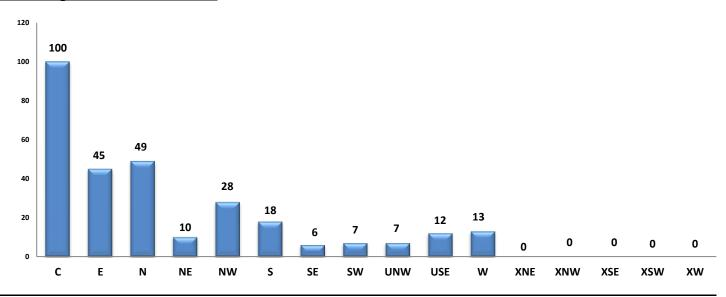




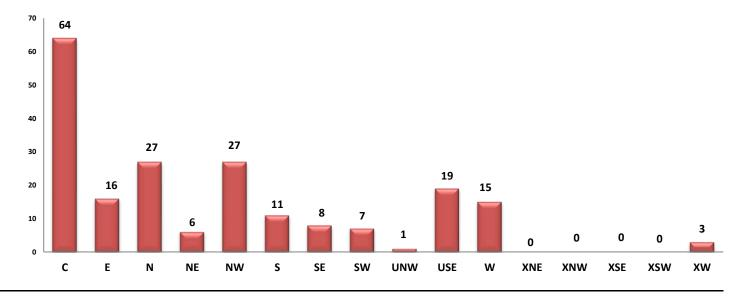
The MLS of Southern Arizona is a wholly owned subsidiary of the Tucson Association of REALTORS®, dedicated to providing a reliable real estate database for members and the public. The Association represents the interests of 5,400 professionals in the real estate industry, and is affiliated with the National Association of REALTORS®. REALTOR® is a registered collective membership mark which may only be used by professionals who are members and subscribe to its strict code of ethics.

Rentals - Unfurnished Only

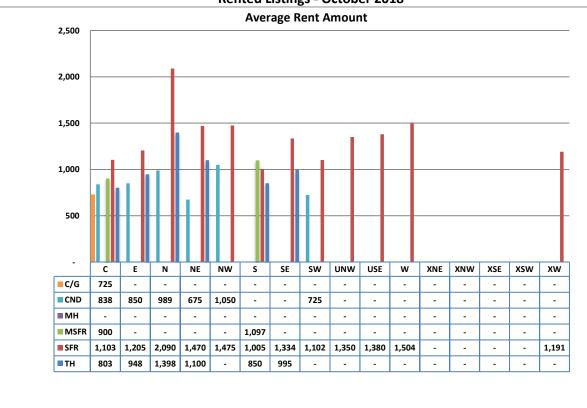
Active Listings - October 2018 - 295



Rented During October 2018 - 204

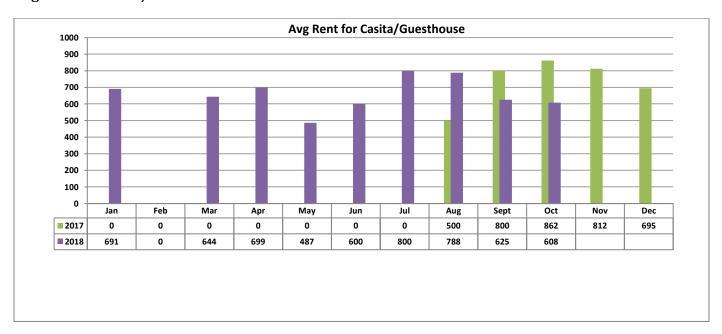


Rented Listings - October 2018

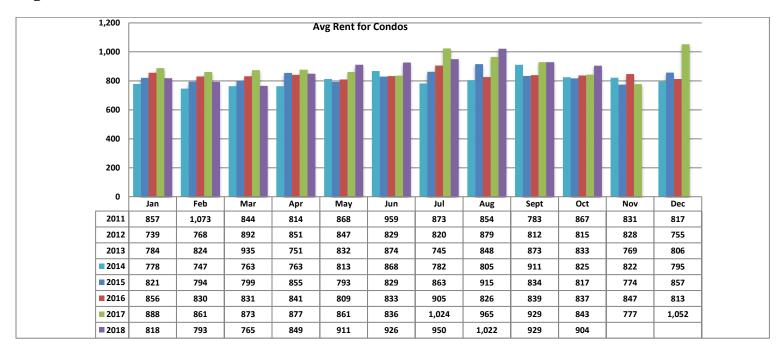


Area	# of Listings
С	64
E	16
N	27
NE	6
NW	27
S	11
SE	8
SW	7
UNW	1
USE	19
W	15
XNE	0
XNW	0
XSE	0
XSW	0
XW	3

Avg Rent for Casita/Guesthouse - October 2018



Avg Rent for Condos - October 2018



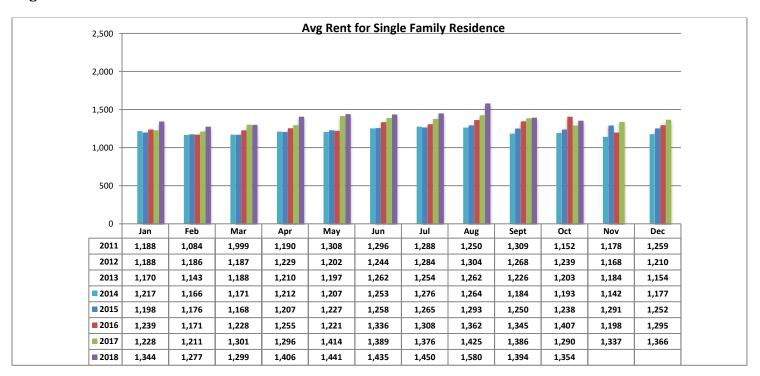
Avg Rent for Mobile Homes - October 2018



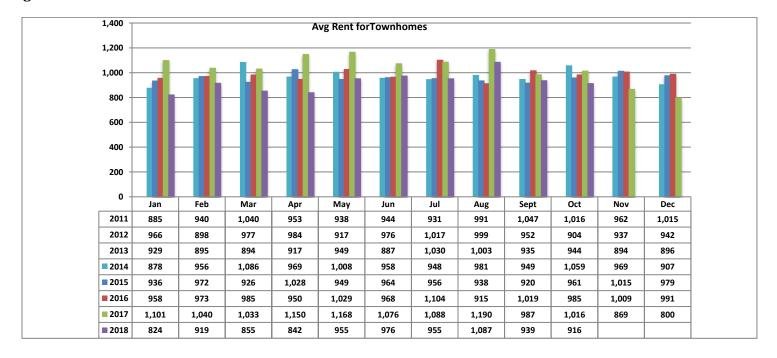
Avg Rent for MSFR - October 2018



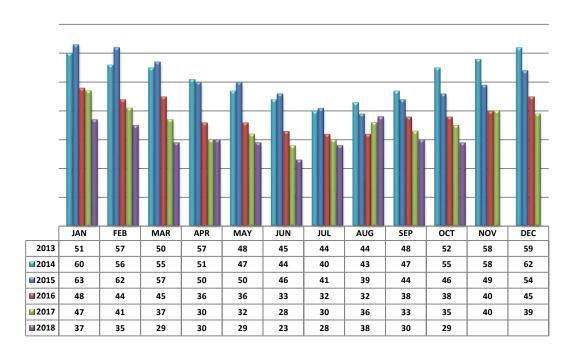
Avg Rent for SFR Homes - October 2018



Avg Rent for Townhomes - October 2018

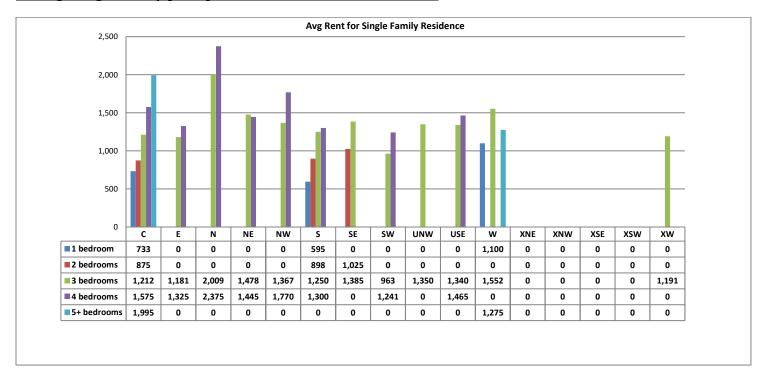


Average Days on Market/Listing

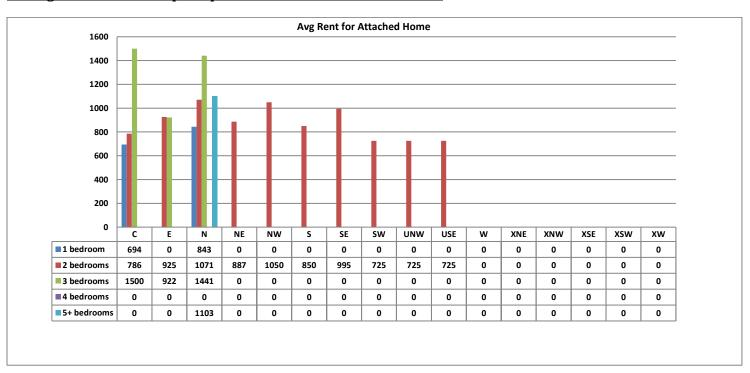


Area	# of Listings
С	35
E	24
Ν	33
NE	41
NW	18
S	31
SE	20
SW	29
WNU	94
USE	23
W	26
XNE	0
WNX	0
XSE	0
XSW	0
XW	22
	•

Average Single Family price per # of bedrooms - October 2018



Average Attached Home price per # of bedrooms - October 2018



Average Days on Market/Listing for October 2018 Breakdown

