For Immediate Release:

January 8, 2019

CONTACT: Cheryl Terpening

MLSSAZ President 520 907-2437

Sean Murphy

Executive Vice President (520) 382-8792

Randy Rogers

CEO, MLSSAZ (520) 327-4218



Lifestyle Opportunities:

No matter what area or type of home you are interested in, you have a variety of options.

Financial:

Multiple financing opportunities are available

Talk to a REALTOR®!

With the complexity of a real estate transaction, you need a REALTOR®.

Multiple Listing Service of Southern Arizona Monthly Statistics December 2018

The Rental Statistics summarize the active inventory, rented inventory, and days on market for each rental property type.

Below are some highlights from the December Rental Statistics:

- Total Active listings for December were 243.
- The number of properties rented this month was 169.
- The Average monthly rent for Casita/Guesthouse was \$0.
- The Average monthly rent for Condominiums was \$880.
- The Average monthly rent for Mobile Homes was \$0.
- The Average monthly rent for Manufactured Single Family Residence's was \$1,100.
- The Average monthly rent for Single Family Residence's was \$1,379.
- The Average monthly rent for Townhomes was \$934.
- Average Days on Market was 37.

Cheryl Terpening 2019 MLSSAZ President Barbara Wilson 2019 TAR President



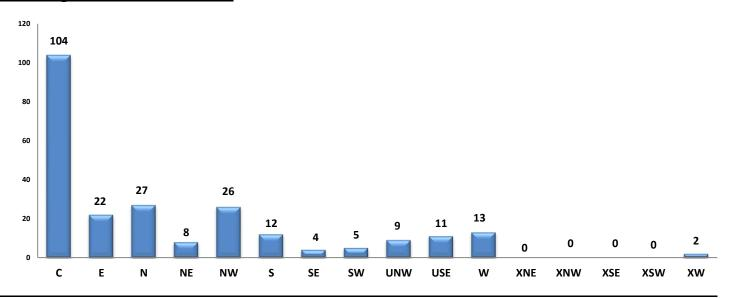




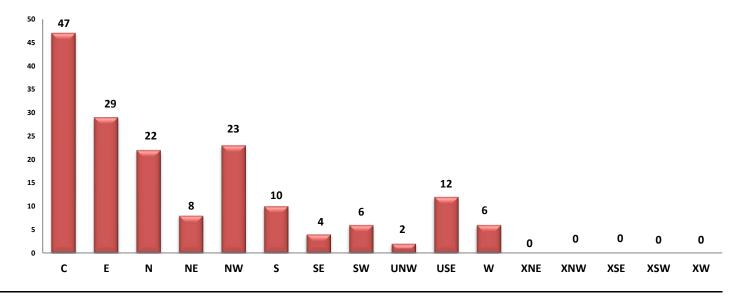
The MLS of Southern Arizona is a wholly owned subsidiary of the Tucson Association of REALTORS®, dedicated to providing a reliable real estate database for members and the public. The Association represents the interests of 5,400 professionals in the real estate industry, and is affiliated with the National Association of REALTORS®. REALTOR® is a registered collective membership mark which may only be used by professionals who are members and subscribe to its strict code of ethics.

Rentals - Unfurnished Only

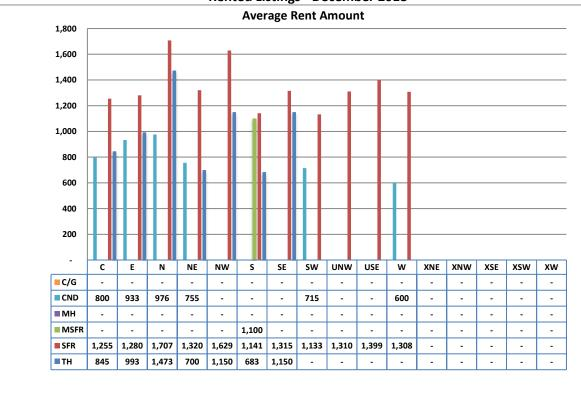
Active Listings - December 2018 - 243



Rented During December 2018 - 169

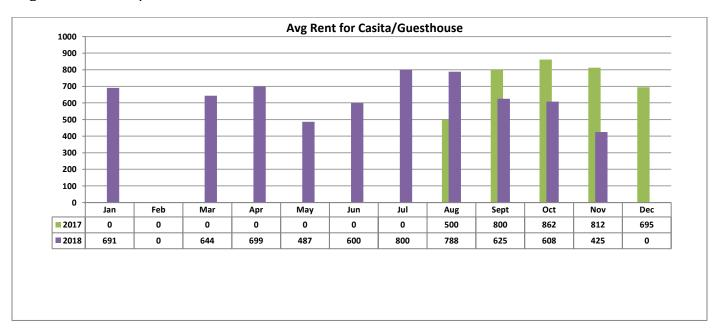


Rented Listings - December 2018

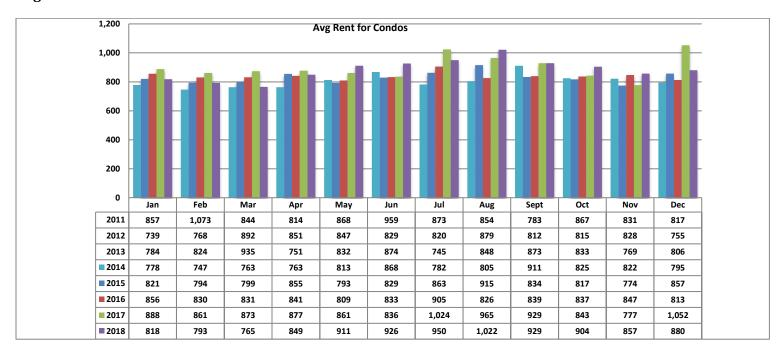


Area	# of Listings
С	47
E	29
N	22
NE	8
NW	23
S	10
SE	4
SW	6
UNW	2
USE	12
W	6
XNE	0
XNW	0
XSE	0
XSW	0
XW	0

Avg Rent for Casita/Guesthouse - December 2018



Avg Rent for Condos - December 2018



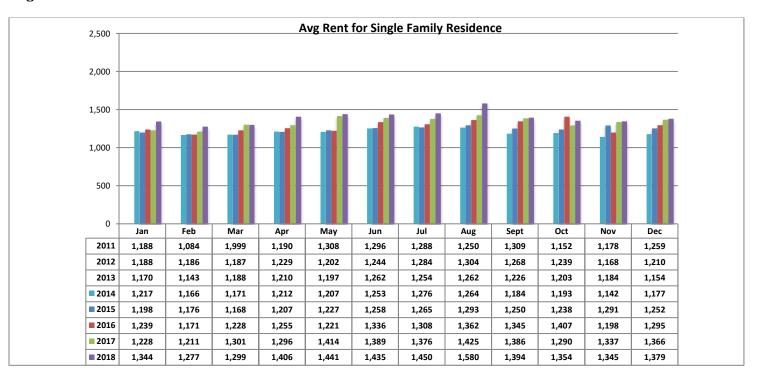
Avg Rent for Mobile Homes - December 2018



Avg Rent for MSFR - December 2018



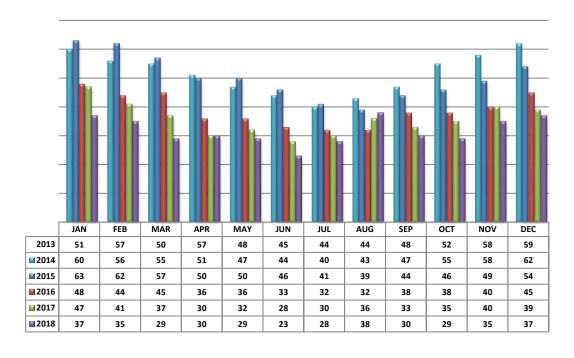
Avg Rent for SFR Homes - December 2018



Avg Rent for Townhomes - December 2018

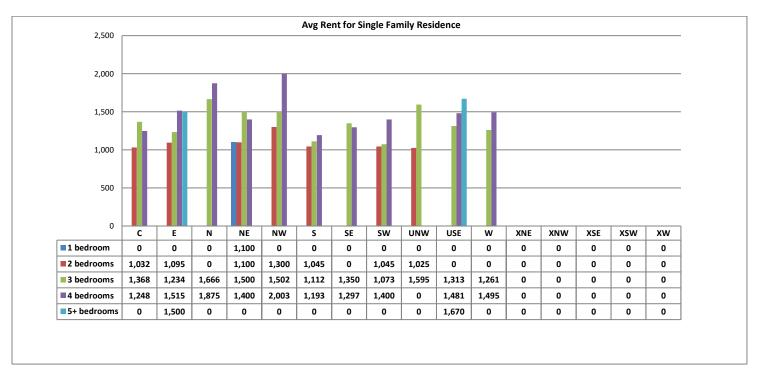


Average Days on Market/Listing

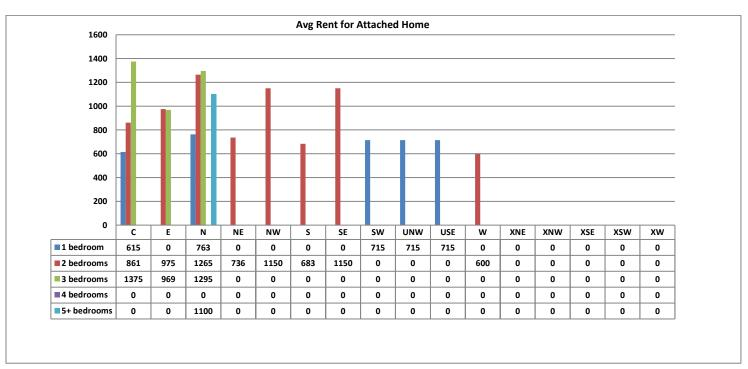


of Listings
44
30
45
43
23
49
29
19
10
24
61
0
0
0
0
0

Average Single Family price per # of bedrooms - December 2018



Average Attached Home price per # of bedrooms - December 2018



Average Days on Market/Listing for December 2018 Breakdown

