For Immediate Release:

May 8, 2017

CONTACT:

Henry Zipf MLSSAZ President (520) 444-5672

Sean Murphy

Executive Vice President (520) 382-8792



Lifestyle Opportunities:

No matter what area or type of home you are interested in, you have a variety of options.

Financial:

Multiple financing opportunities are available

Talk to a REALTOR®!

With the complexity of a real estate transaction, you need a REALTOR®.

Multiple Listing Service of Southern Arizona Monthly Statistics April 2017

The Rental Statistics summarize the active inventory, rented inventory, and days on market for each rental property type.

Below are some highlights from the April Rental Statistics:

- Total Active listings for April were 442.
- The number of properties rented this month was 235.
- The Average monthly rent for Apartments was \$450.
- The Average monthly rent for Condominiums was \$877.
- The Average monthly rent for Mobile Homes was \$0.
- The Average monthly rent for Manufactured Single Family Residence's was \$0.
- The Average monthly rent for Patio Homes was \$1,312.
- The Average monthly rent for Plex's was \$625.
- The Average monthly rent for Single Family Residence's was \$1.296.
- The Average monthly rent for Townhomes was \$1,150.
- Average Days on Market was 30.

Henry Zipf 2017 MLSSAZ President Pam Ruggeroli 2017 TAR President



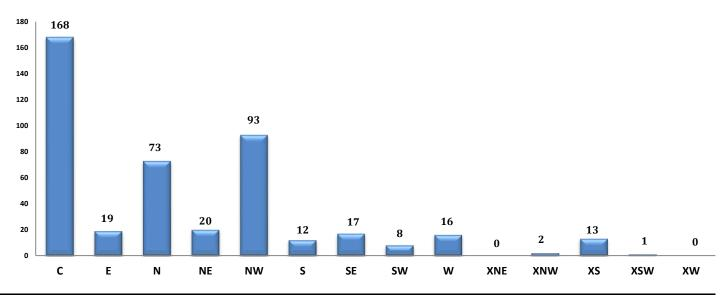




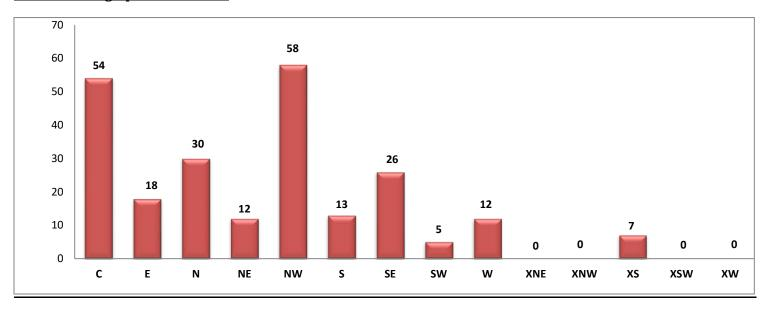
The MLS of Southern Arizona is a wholly owned subsidiary of the Tucson Association of REALTORS®, dedicated to providing a reliable real estate database for members and the public. The Association represents the interests of 5,400 professionals in the real estate industry, and is affiliated with the National Association of REALTORS®. REALTOR® is a registered collective membership mark which may only be used by professionals who are members and subscribe to its strict code of ethics.

Rentals - Unfurnished Only

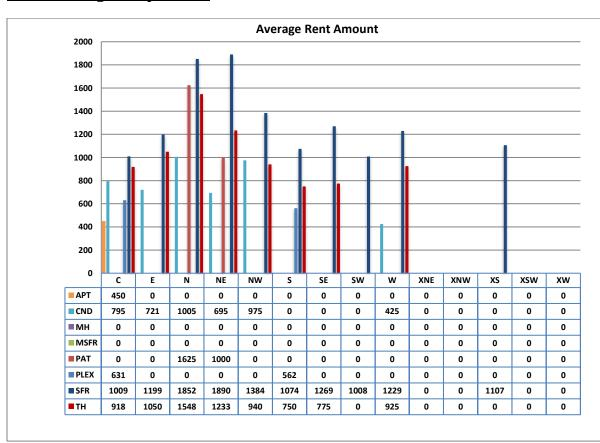
Active Listings April 2017 - 442



Rented During April 2017 - 235

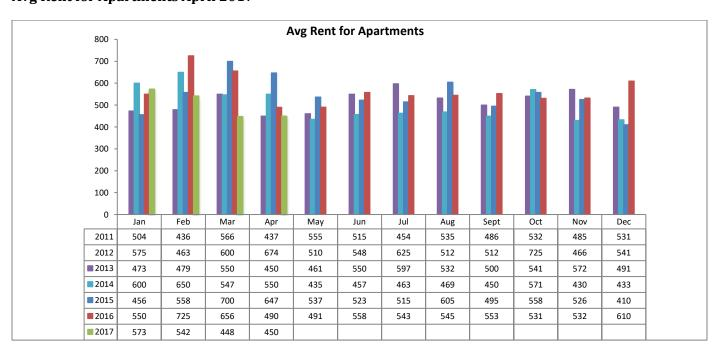


Rented Listings for April 2017



Area	# of Listings
С	54
E	18
N	30
NE	12
NW	58
S	13
SE	26
SW	5
W	12
XNE	0
XNW	0
XS	7
XSW	0
XW	0

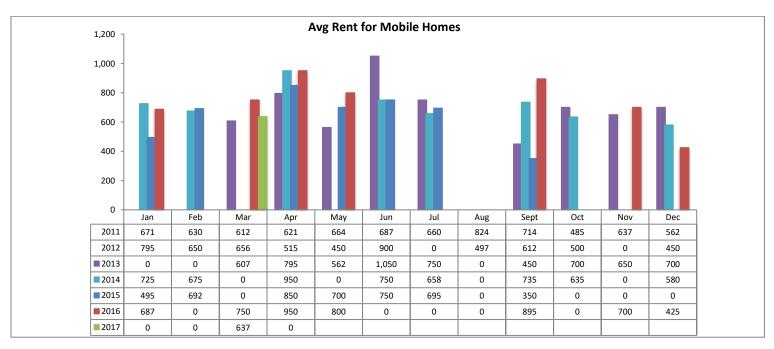
Avg Rent for Apartments April 2017



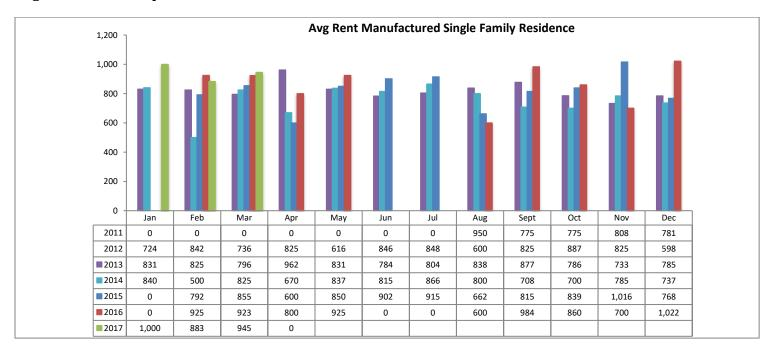
Avg Rent for Condos April 2017



Avg Rent for Mobile Homes April 2017



Avg Rent for MSFR April 2017



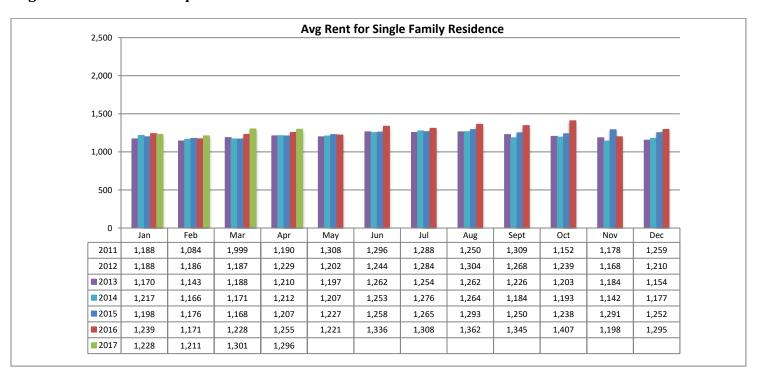
Avg Rent for Patio Homes April 2017



Avg Rent for Multiplex Homes April 2017



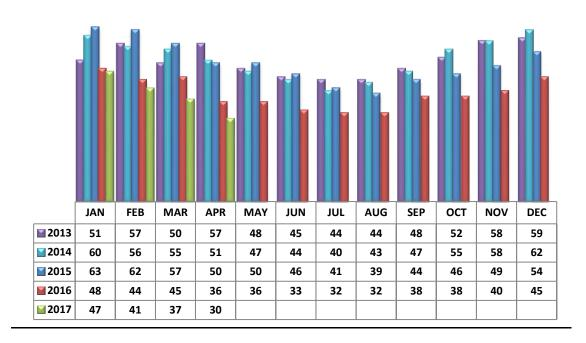
Avg Rent for SFR Homes April 2017



Avg Rent for Townhomes - April 2017

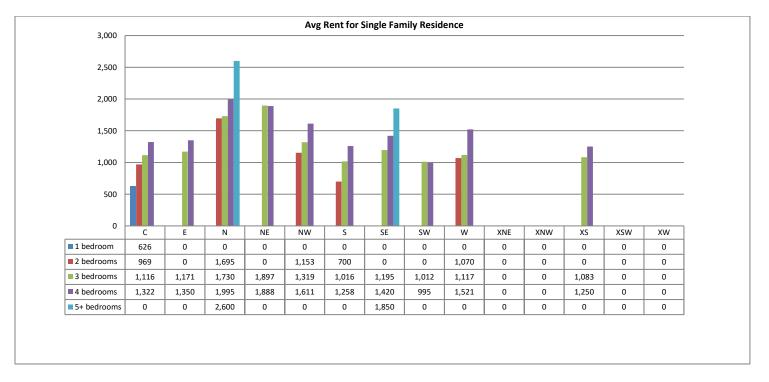


Average Days on Market/Listing

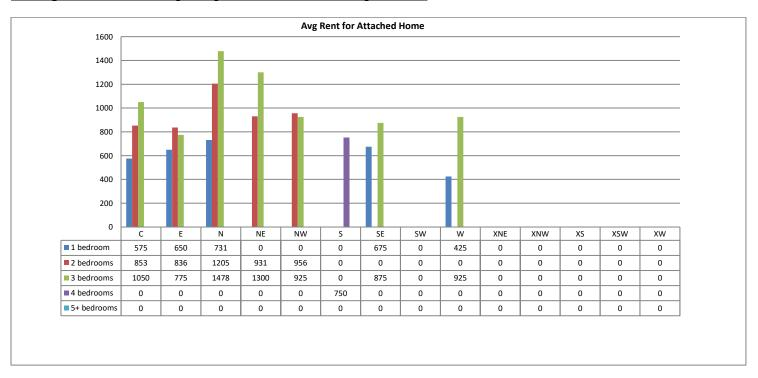


Area	Avg. DOM
С	43
E	35
2	26
NE	32
NW	27
S	21
SE	19
SW	47
W	22
XNE	0
XNW	0
XS	33
XSW	0
XW	0
	•

Average Single Family price per # of bedrooms - April 2017



Average Attached Home price per # of bedrooms - April 2017



Average 2-Plex & Apartment price per # of bedrooms - April 2017



Average Days on Market/Listing for April 2017 Breakdown

